# Floor grilles for installation into raised access floors Type AFG



# Heavy / extra heavy duty floor grilles made of aluminium, with fixed horizontal blades

Single ventilation grilles suitable for raised access floor systems Nominal size 600 x 600

- Volume flow rate range 0 530 l/s or 0 1908 m<sup>3</sup>/h
- Grille face made of aluminium with powder-coat finish
- Front border, 6mm with 6mm wide blades
- Suitable for floor tile depths between 25mm and 50mm

Optional equipment and accessories

Attachments for volume flow rate balancing

# Floor grilles for installation within raised access floors General information

Туре		Page
AFG	General information	8.1 - 2
	Basic information & nomenclature	8.1 - 3
	Quick sizing	8.1 - 4
	Order code	8.1 - 5
	Dimensions and weight	8.1 - 6
	Specification text	8.1 - 7

Installation example

#### Floor installation



#### Description

#### Application

- Floor grille of Type AFG as supply air for comfort zones and industrial zones
- For variable and constant volume flows
- For supply air to room air temperature differences from –12 to +4 K
- For installation in raised access floors

#### Variants

- AFG-A: Floor grille for presurised floor void
- AFG-AG: Floor grille with rear mounted volume control damper)

# **Construction features**

- 6 mm wide mitred border
- 6mm wide blades for straight (0°) air discharge

#### **Materials and surfaces**

- Border and blades made of aluminium
- P2: Border and blades powder-coated, RAL9006:30%
- P4: Border and blades powder-coated, RAL9005:20%
- N1: Border and blades powder-coated, with nylon reinforcing RAL9005

# Parts and characteristics

- 6mm wide welded mitred border sections
- Fixed horizontal blades
- Vertical lateral mullions

# Nominal sizes

- 600mm x 600mm

# **Attachments**

- AG : For volume flow rate balancing

# **Special characteristics**

- Fixed blades
- Welded front border sections

# Installation and commissioning

 Installation preferably in raised access floor systems with minimum depth of 25mm and maximum depth of 50mm

# **Standards and guidelines**

- Sound power level of the air-regenerated noise measured according to EN ISO 5135
- Structural classification tested according to BS EN 13264:2001 (Heavy & Extra Heavy)

# Maintenance

- Maintenance-free as construction
- and materials are not subject to wear
- Inspection and cleaning to VDI 6022

#### Technical data

Nominal size	600 mm x 600mm
Nominal frame depth	25mm up to 50mm
Total open area	0.152m <sup>2</sup>
Free area	42%
Maximum volume flow rate, with L <sub>WA</sub> max. 50 dB(A) without attachments	530 l/s or 1908 m³/h
Volume flow retes for single grille	·

Volume flow rates for single grille.


# 02/2022 - UK/en

AFG

#### **Function**

#### **Functional description**

Type AFG Heavy / Extra Heavy duty floor grilles are air terminal devices for the supply air of ventilation and air conditioning systems. They direct the supply air into the room from low level floor void supply systems. The result is a mixed flow ventilation in comfort zones and industrial zones, with good overall room ventilation. Designed for use within commercial or industrial applications where prolonged foot traffic or rolling loads may be expected such as offices, atrium areas or data centres. TROX AFG series floor grilles can replace 600mm square floor tiles with depths from 25mm up to a maximum of 50mm and exceeds the requirements of **BS-EN 13264:2001** heavy & extra heavy structural classification.



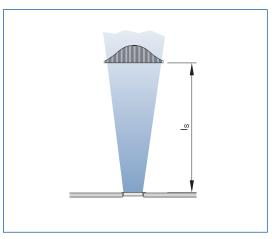
Nomenclature

L<sub>WA</sub> [dB(A)] Sound power level of the air-regenerated noise

V [m<sup>3</sup>/h] and [l/s] Volume flow rate **Δp**<sub>s</sub> [Pa] Floor void static pressure

**Δp**<sub>t</sub> **[Pa]** Total differential pressure

Air pattern



#### **Technical data**

# AFG-A ...-AG Quick sizing – sound power level and total differential pressure

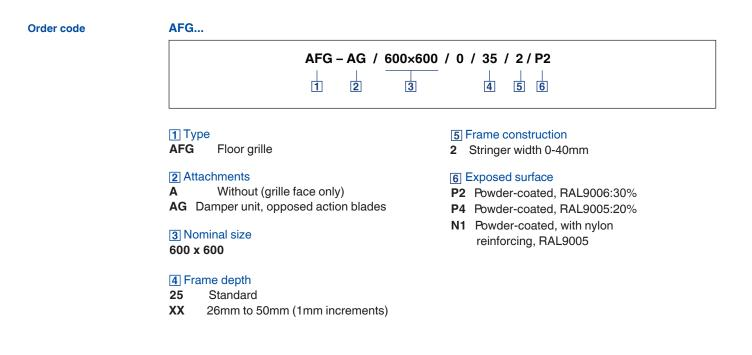
Volume flow rates apply to a nominal grille size of 600mm x 600mm, max. sound power level of the air-regenerated noise of 50 dB(A) with an open damper unit (unrestricted airflow) and maximum 30Pa pressure drop.

ľ

Thow length  $[I_S]$  provided to a maximum time average air velocity  $[V_L]$ of 0.5m/s with supply air temperature differential of -10°K.

	Ý		Damper blade position				Discharge	
Nominal size			100%		50%		height	
Nominal Size			Δp <sub>t</sub>	L <sub>WA</sub>	Δp <sub>t</sub>	L <sub>WA</sub>	Ls	
	l/s	m³/h	Pa	dB(A)	Ра	dB(A)	m	
	100	360	1	<15	1	<15	0.7	
	125	450	1	<15	2	<15	0.8	
	150	540	2	<15	3	<15	0.9	
	175	630	3	<15	4	18	1.0	
	200	720	4	18	5	22	1.2	
	225	810	5	22	6	26	1.3	
	250	900	6	25	8	28	1.5	
	275	990	8	28	10	32	1.7	
600x600	300	1080	9	31	12	35	1.9	
	325	1170	11	34	14	37	2.1	
	350	1260	13	36	16	40	2.4	
	375	1350	14	38	18	42	2.6	
	400	1440	16	41	21	44	2.8	
	425	1530	18	43	23	46	3.1	
	450	1620	21	44	26	48	3.2	
	475	1710	23	46	29	50	3.7	
	500	1800	25	48	32	52	4.0	
	525	1890	28	50	35	53	4.3	

AFG



Order example

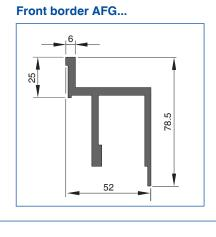
# AFG-AG/600x600/0/35/2/P2

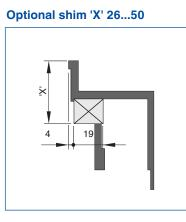
Attachments	Damper unit, opposed action blades
Nominal size	600 x 600
Floor tile depth	35mm
Stringer width	40mm
Exposed surface	Powdercoat, RAL9006:30% (silver grey)

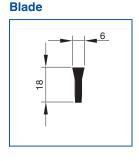
#### Front border and blade

Optional shim factory installed in each corner where total frame depth ['X'] > 25mm.

Frame depth ['X'] is the depth from finished pedestal bearing surface to the floor level and should be checked before order.







## AFG-A ...-AG

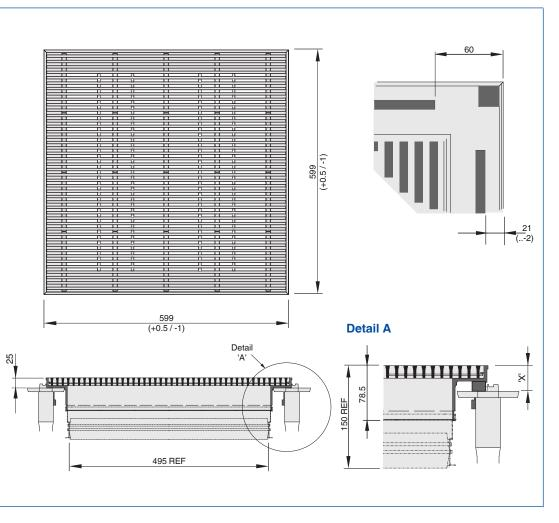
Optional 'AG' opposed blade volume control damper factory installed to rear of AFG floor grille.

Damper operation possible through face of grille.

NOTE: Type AFG suitable for maximum pedestal head diameter of 90mm.

Type AFG suitable for maximum stringer width 40mm (..-2).

Please check floor system and confirm at point of order.



Weight

Weight
kg
11.5
13.5

#### Standard text

This specification text describes the general properties of the product. Extra heavy duty construction floor grille for computer rooms for supply air. Edge frames with welded mitred corners suitable for pedestal mounting (maximum Ø90mm) and stringer widths 0--40mm. Height between pedestal face and face of grille to be selected with permanently factory fitted shims as necessary.

Options: opposed blade volume control damper assembly.

Sound power level of the air-regenerated noise measured according to EN ISO 5135.

#### Parts and characteristics

- 6mm wide welded mitred border sections
- Fixed horizontal blades
- Vertical lateral mullions

# Materials and surfaces

- Border and blades made of aluminium
- P2 : Border and blades powder-coat RAL9006:30%
- P4 : Border and blades powder-coat RAL9005:20%
- N1 : Border and blades powder-coat RAL9005, with nylon reinforcing

# **Technical data**

- Nominal size: 600 × 600
- Nominal frame depth: 25mm up to 50mm, (1mm increments)
- Total open area: 0.152m<sup>2</sup>
- Free area: 42%
- Maximum volume flow rate (supply air), at LWA max. 50 dB(A) without attachments: 530 l/s or 1908 m<sup>3</sup>/h

### Sizing data

_	Ý	[l/s]
-	Δp <sub>S</sub>	[Pa]

 L<sub>wA</sub> Air-regenerated noise \_\_\_\_ [dB(A)]

# **Order options**

#### 1 Type AFG

Floor grille

#### **2** Attachments

Without (grille face only) Α AG Damper unit, opposed action blades

3 Nominal size 600 x 600

### 4 Frame depth

25 Standard

XX 26mm to 50mm (1mm increments)

#### 5 Frame construction

2 Stringer width 0-40mm

# 6 Exposed surface

- P2 Powder-coated, RAL9006:30%
- P4 Powder-coated, RAL9005:20%
- N1 Powder-coated, with nylon reinforcing, RAL9005